
## Yuima M.W.D

Yuima Municipal Water District was incorporated on January 19, 1963 as a California Special District with an entitlement to import water under the provisions of the California Municipal Water District Act of 1911, section 71000 st.seq. of the California Water Code. Over the last 55 years the District has grown to be a strong agricultural community serving a population of 1,336 residents through 339 service connections. The District operates 42.1 miles of water main, 23 productive wells, 10 potable water tanks and 2 Ag only reservoirs.



Yuima MWD Officials
W.D. "Bill" Knutson-President
Ron W. Watkins-Vice President
Don Broomell-Secretary/Treasurer
Roland Simpson-Director
Lynne "Laney" Villalobos-Director

Richard S. Williamson-General Manager



Yuima Municipal Water District

P.O. Box 177 34928 Valley Center Rd. Pauma Valley, CA 92061

Phone: 760-742-3704 Fax: 760-742-2069

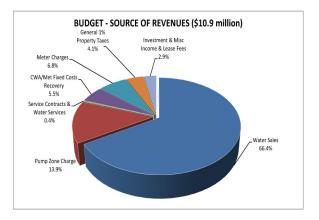
E-mail: office@yuimamwd.com

# Yuima Municipal Water District



2018-19 Adopted Pocket Budget

#### BUDGET RECAP - SOURCE OF REVENUES 2018-2019



# Operating Budget Resources FY 2018-19

Water Sales \$7,242,794
Pump Zone Charges 1,520,439
Meter Charges 742,844
CWA Fixed Cost Pass-Thru 595,897
1% Property Tax 446,790
Misc. Income / Interest
Contracts, 358,601

Total Revenue \$10,907,365

The District has estimated to sell approximately 6640.3 acre-feet of water in the 2018-19 fiscal year. To maintain budget continuity, budgeted sales are based on a 10-year average of water consumption.

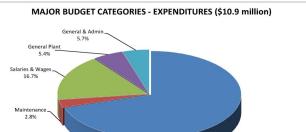
### **Rates and Charges**

The District has adopted a balanced budget that will allow rates to remain steady . In the General District the TSAWR and Interruptible Ag Rate will remain at \$3.1873 per unit and the Domestic Rate will stay at \$4.1535 per unit. Improvement District A will also enjoy an unchanging rate of \$2.4159 per unit. Additionally, there will not be an increase to the monthly meter charge.

Unfortunately, due to the increasing cost of electricity the pump zone charges will realize a small increase of 5%. This will be effective July 1, 2018. For full rate details, please refer to the additional informational page enclosed with this pocket budget.



#### BUDGET RECAP - EXPENSE BY MAJOR CATEGORY



# Operating Budget Expenditures FY 2018-19

Cost Of Water Sold \$7,640,157
Salaries & Benefits 1,843,036
General Plant 593,745
General & Administrative 520,075
Maintenance 310,352
Total Expenditures \$10,907,365

The largest water operating expense is the cost of water sold or the water service component. This expense is 69.4% of the Operating Expenditures in the 2018-19 fiscal year. The district is estimated to purchase 4,500 acre feet of projected water sales from the San Diego County Water Authority. The balance of 2,140.3 acre feet of projected sales will come from local supplies.